

Captcha

Captcha is useful to validate the user on Form Submission.

The validation will take place when a Form is submitted (not Save as Draft).

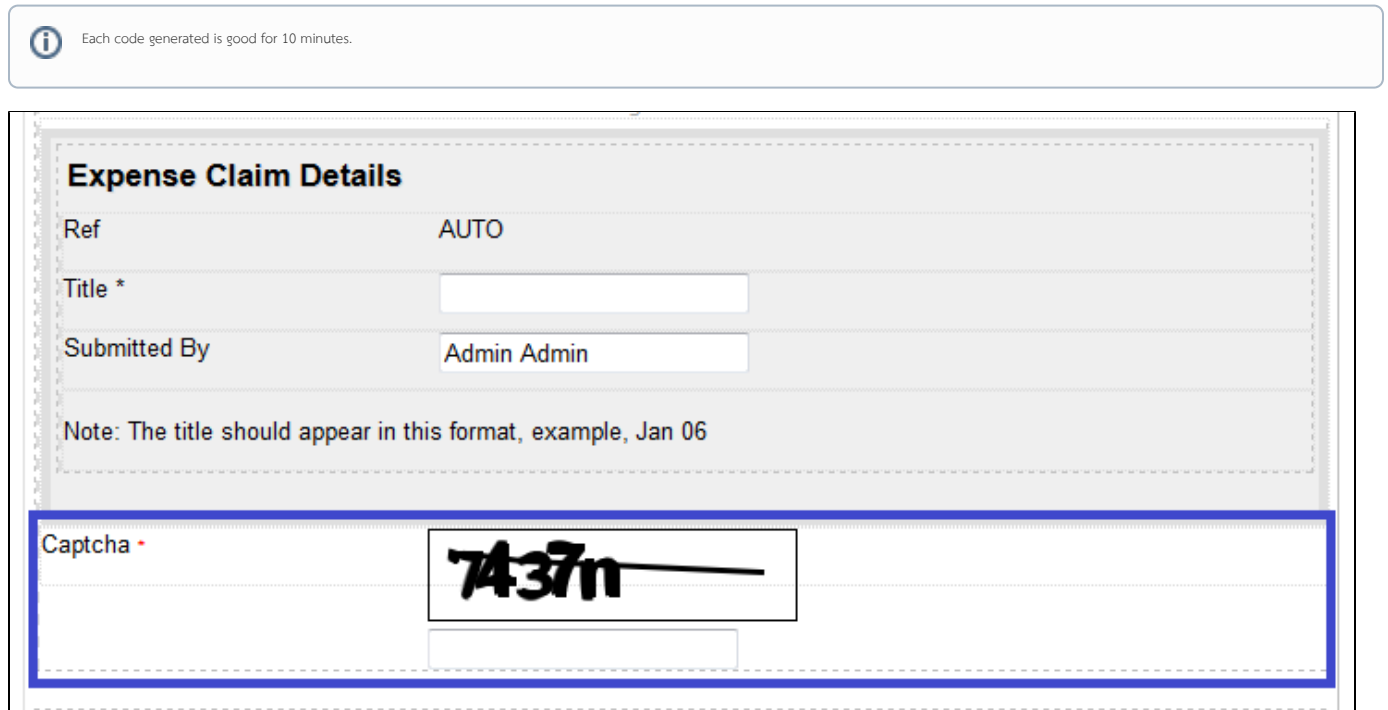


Figure 1: Screenshot highlighting Captcha in Form Builder

Expense Approval Process - Edit Claim

Validation Error

Expense Claim Details

Ref REF-000017


Title * Test Claim

Submitted By Admin Admin



Note: The title should appear in this format, example, Jan 06

Captcha *

Code does not match. Please try again.



Expenses Item(s)

Date	Category	Purpose	Amount	
09/10/2015	Mileage	Client Meeting	\$ 60.00	 



Total Amount \$ 60.00

Receipt

No file selected.

Figure 2: Screenshot showing validation error when code is keyed in wrongly



When will validation takes place?


Captcha validation will only takes place when a form is submitted with buttons like "Complete", "Submit" and not "Save as Draft".

Edit Captcha

ID * captcha

Label Captcha

Figure 3: Captcha Properties

Name	Description
ID	Element ID <div> No new column will be created in the target database table for this element.</div>
Label	Element Label