

# Permission Control

- [Introduction](#)
- [List of Permission Plugins](#)
- [Related Video Tutorials](#)

## Introduction

Permission Control is where you manage user access to various components in a Joget App. There are seven main components/areas where permission control can be exerted. They are:-

- UI
- UI Category
- UI Menu
- Form
- Form Section
- List
- [Advanced Tools > Permission](#)

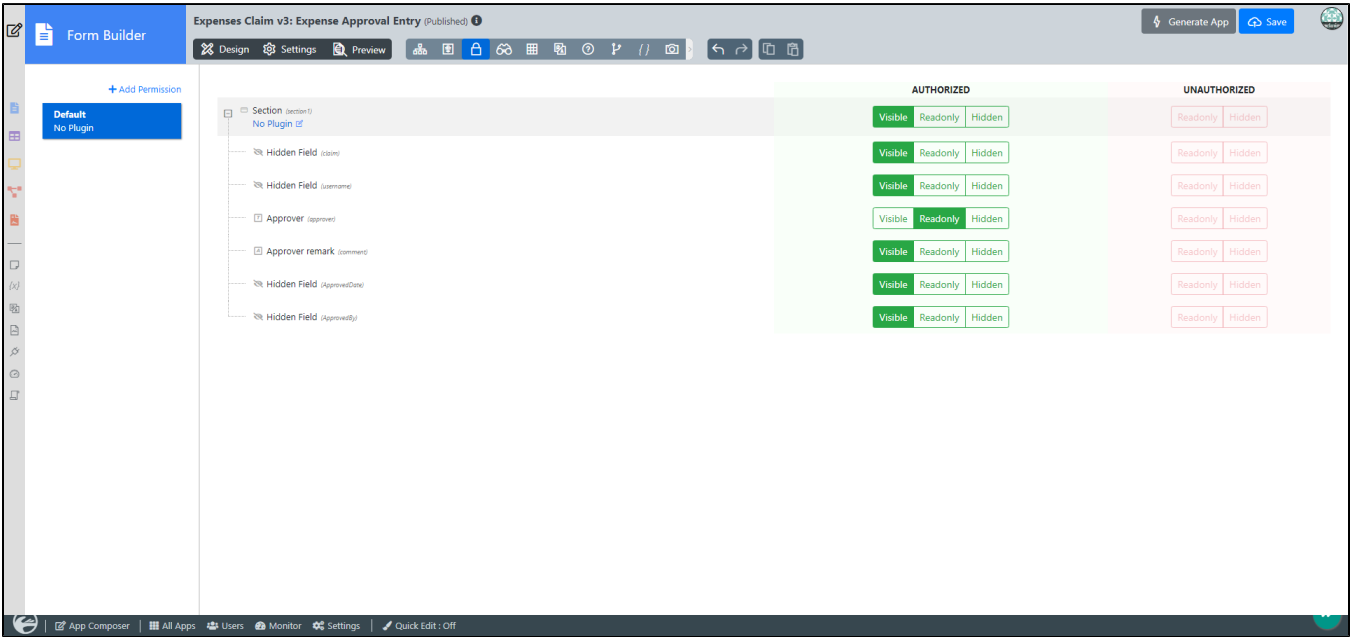


Figure 1 : Advanced Tools permission settings in Form Builder

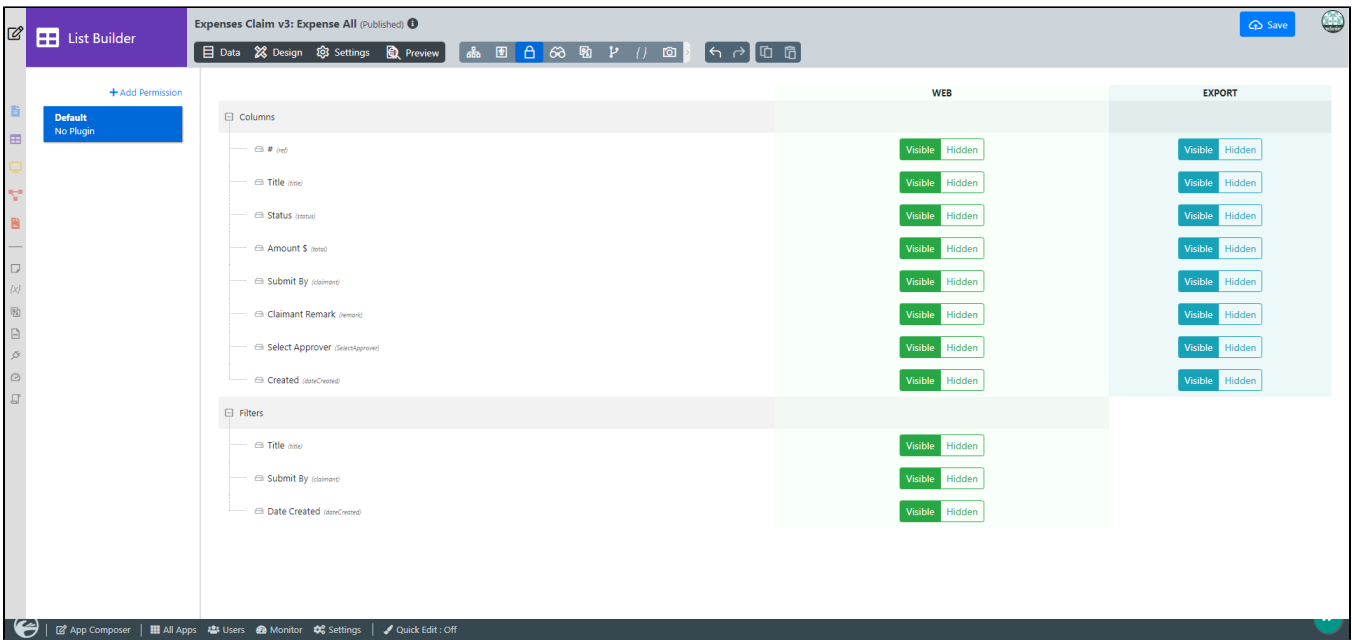


Figure 2 : Advanced Tools permission settings in List Builder

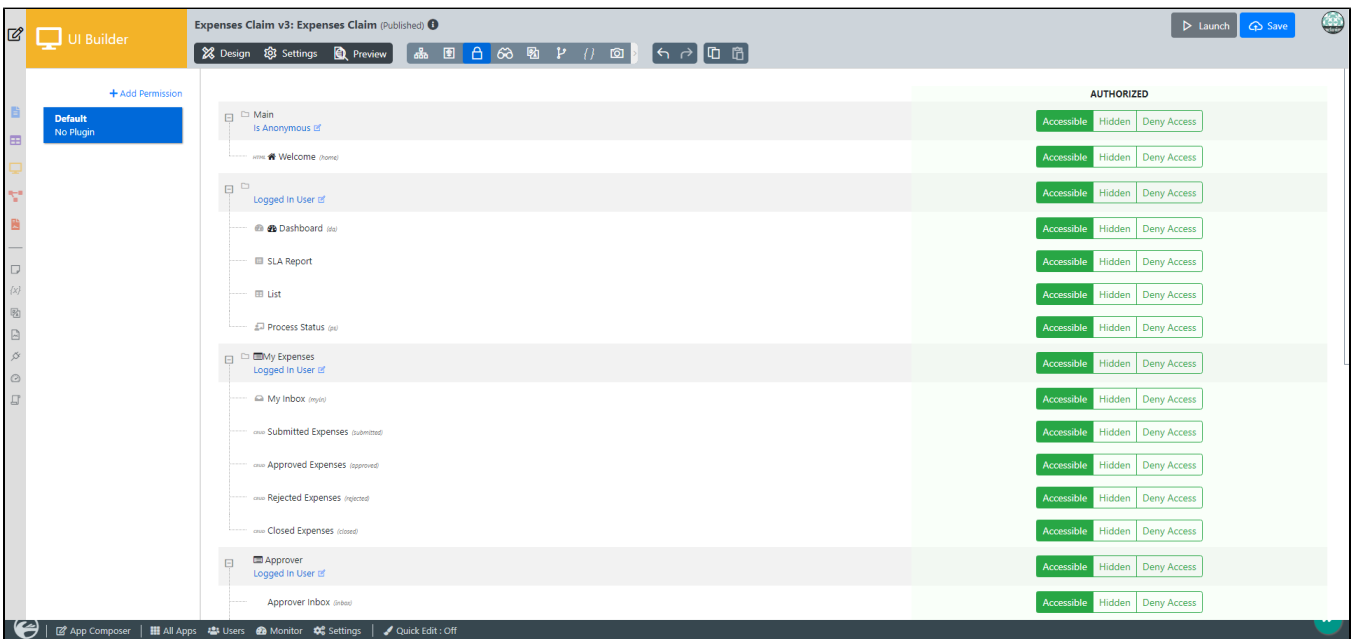


Figure 3: Advanced Tools permission settings in UI Builder

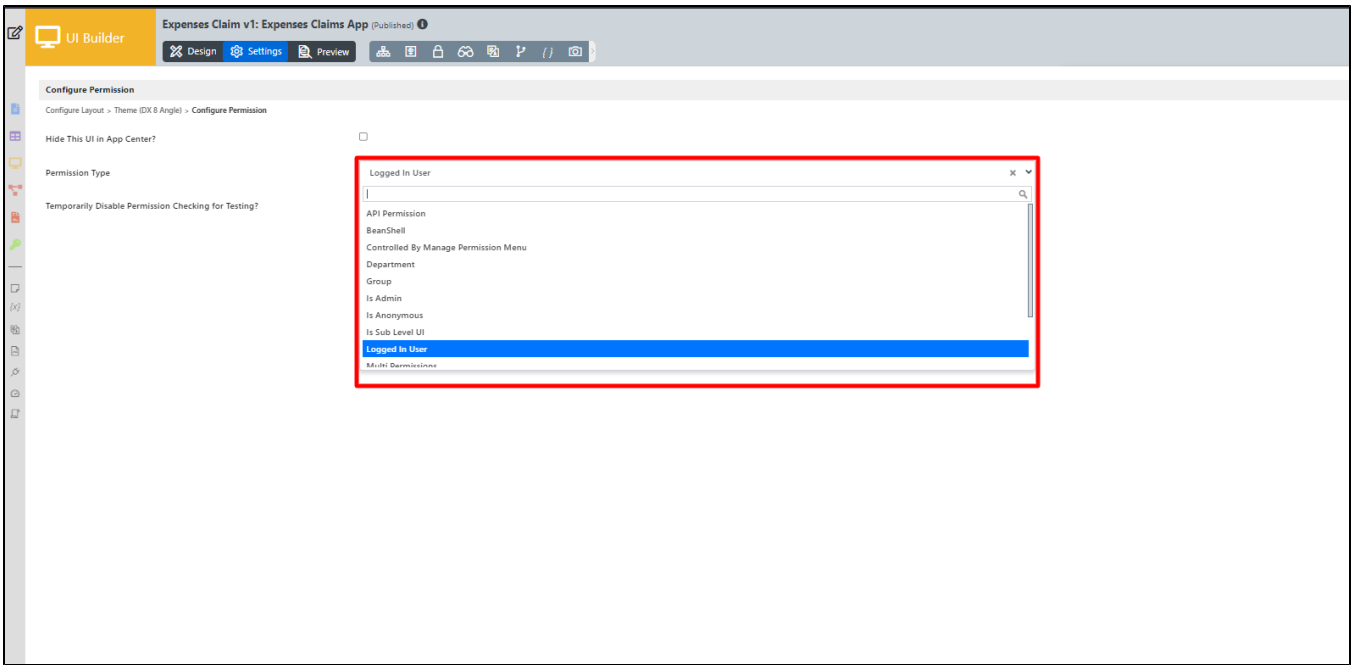


Figure 4: Screenshot showing Permission Type configuration in UI Builder for UI

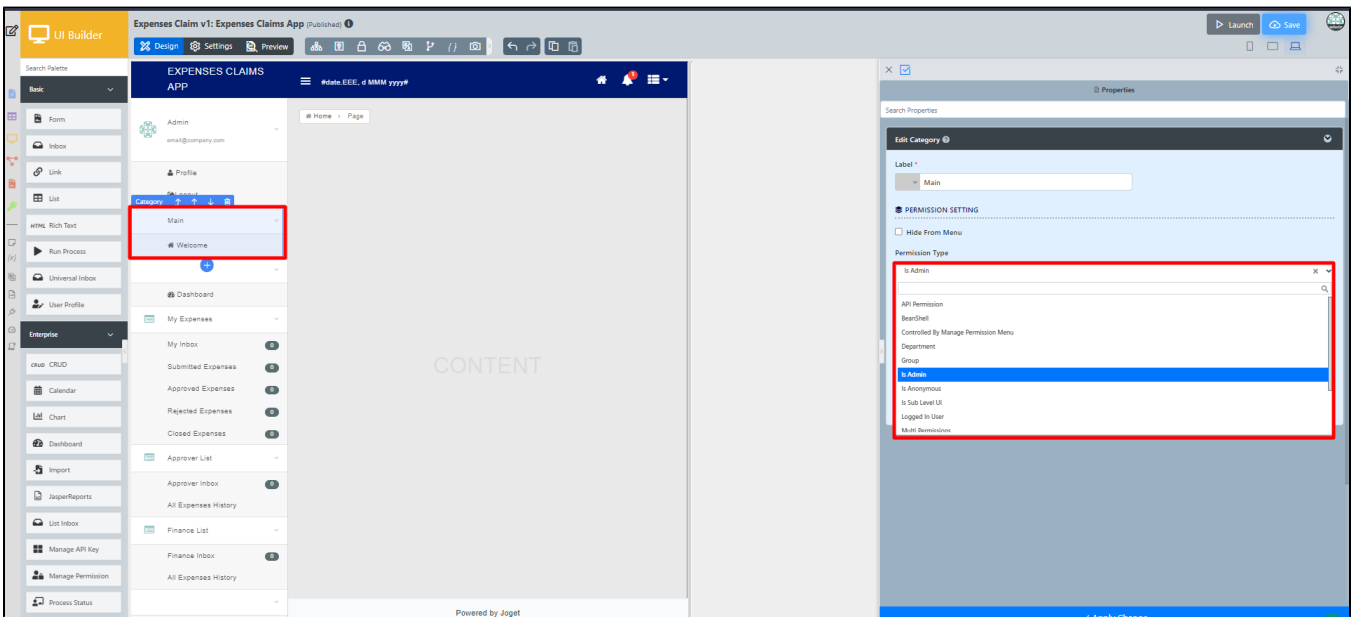


Figure 5: Screenshot showing Permission Type configuration in UI Category in UI Builder for UI Category

**Form Builder** Expenses Claim v1: Expense Claim Form (Published)

Design Settings Preview

**Advanced**  
Configure Form > Advanced

**Data**

Load Data From: Default

Save Data To: Default

**Permission**

Permission: [Dropdown Menu]

Unauthorized Message:

**Post Form Submission Processing**  
Run a tool after a form is submitted. Only applicable for primary form, in form grid, and list grid.

Post Processing Tool:

Run Tool on: Both data creation and update

< Prev Next >

Figure 6: Screenshot showing Permission Type configuration in Form Builder for Form

**Form Builder** Expenses Claim v1: Expense Claim Form (Published)

Design Settings Preview

**Form Section**

Expense Claim Details

Title (Examples: China Travel, July Claims etc.):

Remark:

Select Approver: #form.create\_buyer.firstName# #form.create\_buyer.lastName#

**Expense Items**

Category	Date	Purpose	Amount
1			

Tip: Add new categories in Setup Category.

Attachments (i.e. Receipts, tickets etc.):

CreatedDate: 2022-09-14

**Properties**

**Advanced Options**

**VISIBILITY**

Visibility Control Rules

JOIN TYPE	REVERSE VALUE	FIELD ID *	FIELD VALUE	USING REGULAR EXPRESSIONS?

**PERMISSION**

Permission: [Dropdown Menu]

API Permission

BeanShell

Controlled By Manage Permission Menu

Department

Group

Is Admin

Is Anonymous

Logged In User

Multi Permissions

Permissions

✓ Apply Change

Figure 7: Screenshot showing Permission Type configuration in Form Section in Form Builder for Form Section

File Upload and related plugin alike such as the Image Upload have also gained permission control feature since Joget Workflow v5.

## List of Permission Plugins

- [Admin UI Permission](#)
- [Anonymous UI Permission](#)
- [Bean Shell Permission](#)
- [Controlled By Manage Permission Menu](#)
- [Department Permission](#)
- [Group Permission](#)
- [Logged In User Permission](#)
- [Organization Permission](#)
- [Sub Level UI Permission](#)
- [User Permission](#)

## Related Video Tutorials