Image Upload



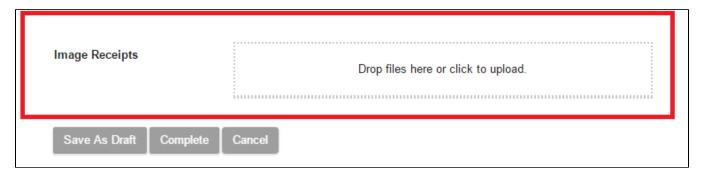


Figure 1: Screenshot highlighting Image Upload in Form Builder

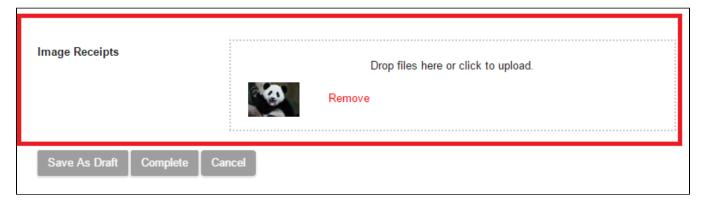


Figure 2: Screenshot highlighting Image Upload with image uploaded in actual Form

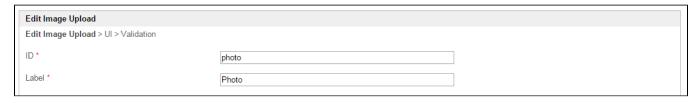


Figure 3: Image Upload Properties

Name	Description
ID	Element ID (By declaring as "photo", a corresponding database table column "c_photo" will be created)
Label	Element Label to be displayed to end user.

UI				
Edit Image Upload > UI > Advanced Options				
General				
Allowed multiple files upload?				
Readonly				
Drop zone padding	10px			
Image Display				
Width (px) *	60]		
Height (px) *	60			
Create Thumbnail?				

Figure 4: Image Upload Properties - UI

Name	Description
Allowed multiple files upload?	When checked, multiple files can be uploaded.
Readonly	Determines if the element is editable.
Drop zone padding	Determine the extra size of padding for larger drop zone.
	Example 50px
	Jopa
	Example 596
Width (px)	Width in integer
Height (px)	Height in integer
Create Thumbnail?	Determines if the element will create a thumbnail and show it below the upload file element after image is uploaded.

Advanced Options	anced Options		
Edit Image Upload > UI > Advan	ced Options		
Data			
Validator	▼		
Maximum File Size (kb)			
Error Message (File size limit exceeded)	File size limit exceeded		
Image File Type *	.jpeg;.jpg;.gif;.png		
Error Message (File type mismatch)	Invalid file type		
Delete actual file during overwrite or remove?			
Permission			
Permission	Logged In Users ▼		

Figure 5: Image Upload Properties - Advanced Options

Name	Description
Validator	Attach a Validator plugin to validate the input value.
	When will validation takes place? Validation will takes place whenever form is submitted except when it is submitted as "Save as Draft".
Maximum File Size (kb)	Maximum File Size (KB) in Integer.
Error Message (File size limit exceeded)	Error Message when file size exceeded.
Image File Type	Accepted file extension(s). (Semicolon separated values)
	Example
	.png;.jpg
Error Message (File type mismatch)	Error Message when file type mismatched.
Delete actual file during overwrite or remove?	Actual file will be deleted when file is removed or being overwritten.
	New Feature Newly introduced in Joset Workflow v6



Permission Manage on who is able to access the file uploaded. Read more at Permission Control.