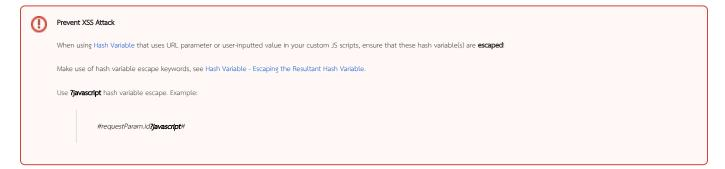
HTML Page Menu

- Introduction
- HTML Page Properties
 - O Edit HTML Page
 - O Performance & Offline
 - Cache Settings
 - PWA Offline Settings



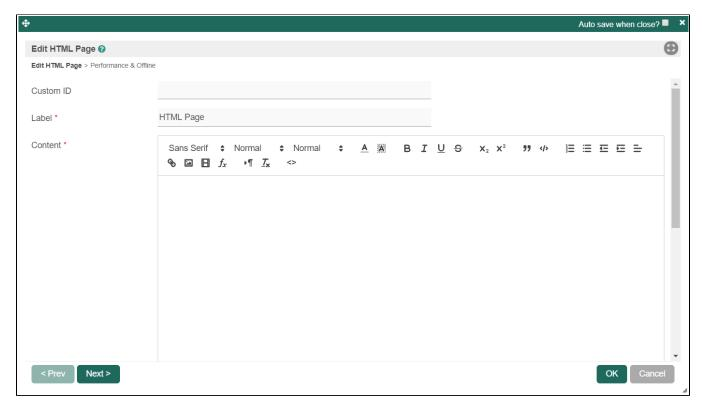
Introduction

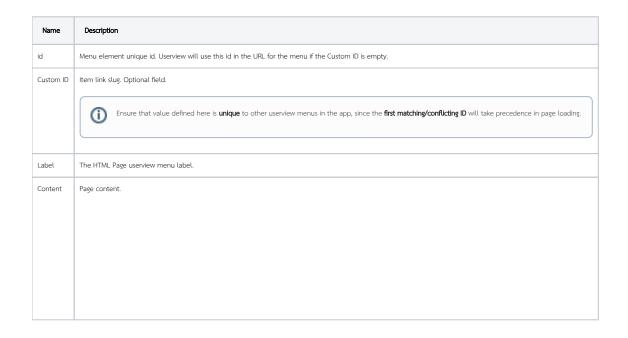
You can use HTML Page userview element to design the layout and structure of your own custom page using the rich text editor or writing HTML/CSS/JS.

 $\ensuremath{\mathsf{HTML}}$ Page is commonly used as the homepage/landing page of an app.

HTML Page Properties

Edit HTML Page





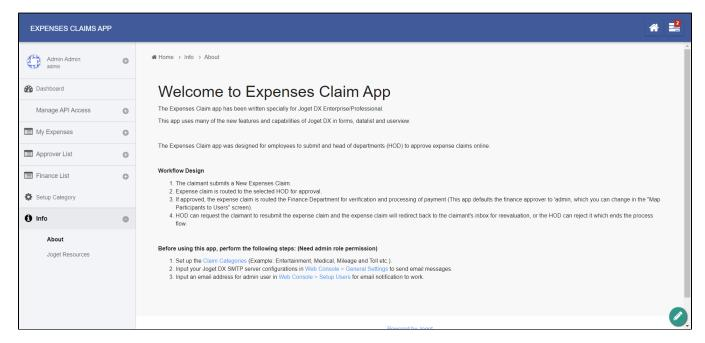


Figure 2: Sample HTML Page in runtime

Performance & Offline

Cache Settings

Name	Description				
------	-------------	--	--	--	--

Scope	Caching options are:		
	 None: No caching. Application: Cache content by application where all users will see the same content. User: Cache by username 		
Duration (s)	Duration in seconds to cache content, defaults to 20 seconds if applicable.		

Read more at Performance Improvement with Userview Caching.

PWA Offline Settings

Note: PWA Offline support is dependent on the theme used.

Name	Description
Enable cache for offline support	Check this to enable caching for offline support, usually set for use on mobile browsers.

Read Progressive Web Application (PWA) for more information.